## **POOL BREAKDOWN**

## SIERRA NEVADA 24' x 16' OVAL 52"

RESIN TOP RAIL - STEEL VERTICAL

$\checkmark$	QTY	CARTON NUMBER	CARTON DESCRIPTION
	1	5-9946-119	ASSEMBLY PACK CARTON
	1	5-9814-908	TOP RAIL PACK CARTON
	1	5-9712-904	VERTICAL PACK CARTON
	1	5-0418-046	SIDEWALL CARTON
	1	5-9406-119	TOP CONN / SKIRT CARTON
	2	5-9405-119	TOP CONN / SKIRT CARTON
	1	5-8852-400	SIDE SUPPORT CARTON
	1	5-8888-204	SUPPORT BASE CARTON



## **CARTON BREAKDOWN**

1/	ITEM	QTY	PART NUMBER	DESCRIPTION		
	ASSEMBLY PACK # 5-9946-119					
	1	10	583-1011	Stabilizer Rail (Large)		
	2	10	583-1012	Stabilizer Rail (Small)		
	3	12	580-2375	Vertical End Cap		
	4	12	580-1343	Bottom Connector		
	5	4	580-2279	Side Vertical Cap		
	7	38	545-1001	Plastic coping		
	8	10	589-1203	Bottom Rail - stamped A-16		
	10	2	589-1052	Bottom Rail - Side - stamped S		
	11	4	589-1047	Bottom Rail - stamped 16		
	12	192	330-1127	Sheet metal screw, #10 x 1/2"		
	15	12	330-1075	Pan head screw, #14 x 1/2"		
	17	12	580-2397	Vertical tab		
	17a	4	580-1460	Vertical tab -Long- use for side supports only		
	18	4	340-2742	Skirt block - Right		
	19	4	340-2743	Skirt block - Left		
	20	32	330-1057	Hex washer head screw #10-16 x 5/8"		
	22	2	587-1735	Top Rail - side		
	—	1	573-3974	Pool Parts List		
	—	1	573-3671	Installation Instructions		
	—	1		Warranty Card		
	_	1	573-3169	"Safety First" Booklet		

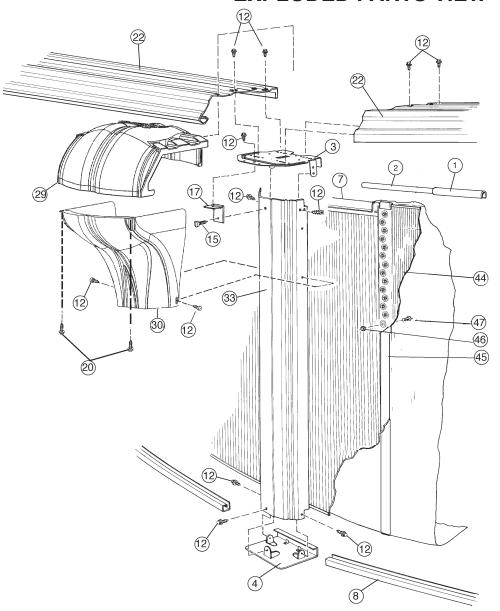
TOP CONNECTOR / SKIRT PACK # 5-9405-119 (2 Required)					
	29	10	340-2741	Top Connector	
	30	10	340-2740	Skirt	
	TOP CONNECTOR / SKIRT PACK # 5-9406-119				
	29	6	340-2741	Top Connector	
	30	6	340-2740	Skirt	

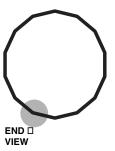
TOP RAIL PACK # 5-9814-908				
32a	14	587-1716	Top Rail	

VERTICAL PACK # 5-9712-904				
33	12	580-2183	Vertical	
SIDEWALL CARTON # 5-0418-046				
44	1	5-0418-046	Sidewall	
45	1	535-1442	Protective Strip	
46	26	321-1029	1/4-20 Hex Flange Locknut	
47	26	330-1280	1/4-20 x 1/2" Grade 5 Bolt	
-	1	560-1055	Warning Sign	
-	1	573-3169	"Safety First" Booklet	
_	1	573-3498	Safety DVD	

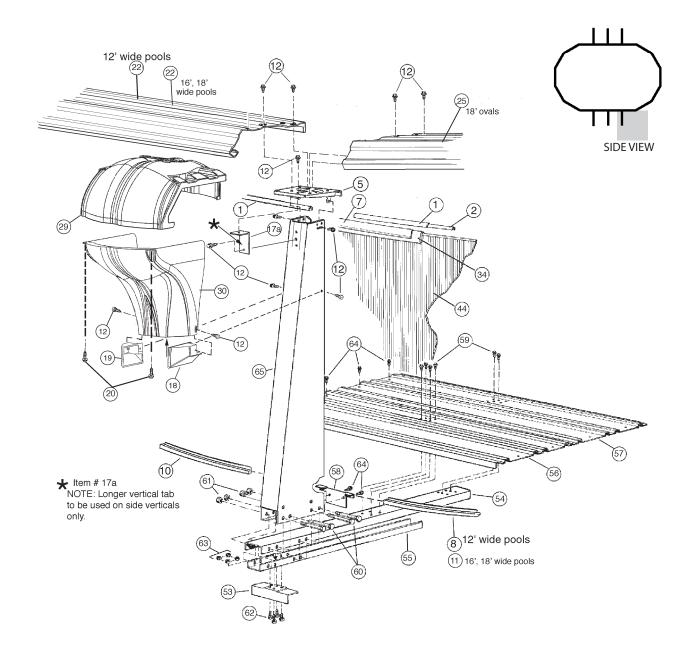
SUPPORT BASE PACK # 5-8888-204				
	53	4	580-1779	Skid support
	54	4	580-2071	Ground support - top
	55	4	580-2072	Ground support - bottom
	56	4	580-1869	Pressure pad
	57	4	580-1870	Pressure pad
	58	4	580-1792	Btm rail locator & cover
	59	24	510-1035	#12x3/4" hex washer head screw
	60	16	330-1220	3/8"-16 x 3-1/2" hex head bolt
	61	16	321-1069	3/8-16 hex nut
	62	16	510-1018	1/4-20 x 1/2" hex head bolt - grade 5
	63	16	511-1000	1/4-20 hex nut
	64	24	330-1127	Sheet metal screw, #10 x 1/2"
SIDE SUPPORT PACK # 5-8852-400				
	65	4	580-2074	Side support







## **EXPLODED PARTS VIEW**



Important! Above-ground pools are designed for swimming and wading only. Do not Dive or Jump! Misuse of your pool may result in crippling injury and/or other dangers to life and health. Do not use slides, diving boards, or any other platform or object which can be used for improper pool entry. Use only an above-ground swimming pool ladder or entry system to enter or exit your pool. Never attempt to swim or reach behind ladders or any other pool entry system. It is the pool owner's responsibility to secure the pool against unauthorized, unsupervised or unintentional entry. It is also the pool owner's responsibility to warn all pool users of the hazards of diving into shallow water: paralyzing injury may result. Always obey all safety rules. Remember, pool safety is everybody's responsibility.

Safety decals and caution information provided with your pool have been endorsed by the U.S. Consumer Product Safety Commission. It is mandatory that the pool owner and installer follow the installation and use directions for all provided safety signs and decals. Juveniles must be supervised at all times by a responsible adult as directed by the USCPSC.

Change of Design: The manufacturer (HII) expressly reserves the right to change or modify the design and construction of any product in due course of their manufacturing procedures, without incurring any obligation to furnish or install such changes or modifications on products previously or subsequently sold.